

Welcome to Quicken Home Inventory Manager 2007.

This new software is designed for everyone who wants to protect their valuables against loss in the event of disaster. Quicken Home Inventory Manager 2007 offers you an easy way to fully document everything you own, helping you achieve a quick, equitable settlement with your insurance company in a time of crisis.

Keep an organized record of your personal possessions: Get rid of folders stuffed with receipts and photos sitting in your digital camera. Put everything together in an easily accessible place, so you'll always have a complete and accurate record of your home valuables in case of a theft or catastrophic event.

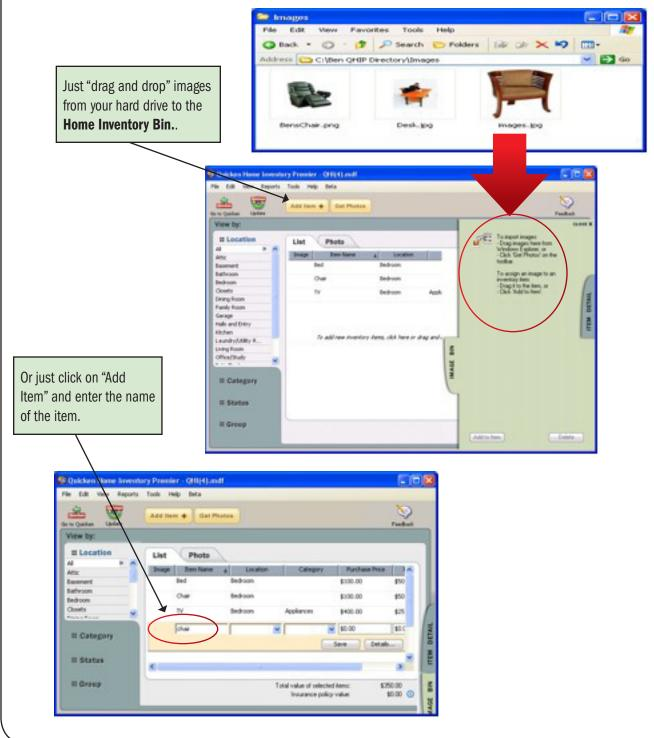
"...I am so excited to finally have a way to do all the things I want to with my home inventory. With the bad weather we have in Florida and theft, fire ...I want to get pictures taken and added quickly – this will be great."

— Philip King, Merritt Island, Florida

Getting Started is a Breeze

Easily add items to your home inventory list without the hassle of required fields

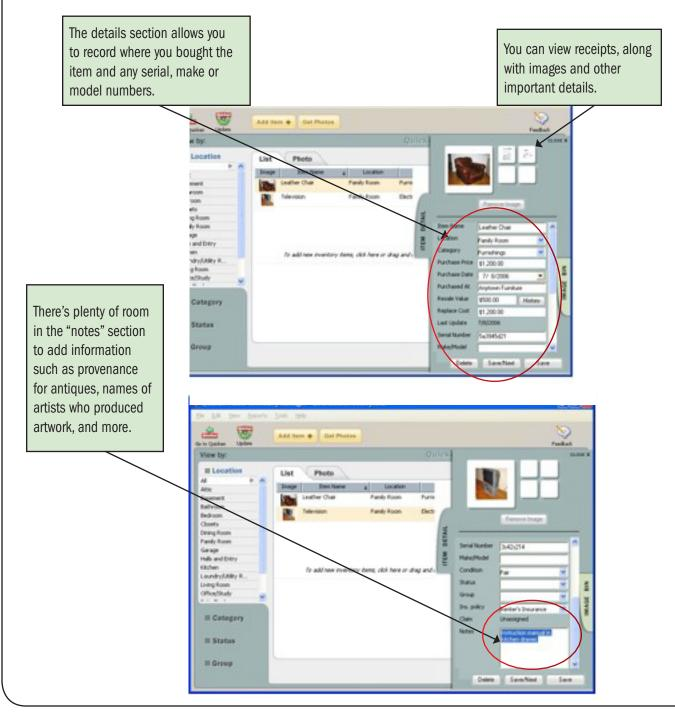
Create hundreds of records by simply typing in the name of the item or by adding an image with a photo you've take with your digital camera. Users can add up to a maximum of five images per item, including photos and electronic images such as receipts. There are no required fields other than an item name or an attached image.



Create Detailed Records and Attach Proof of Purchase

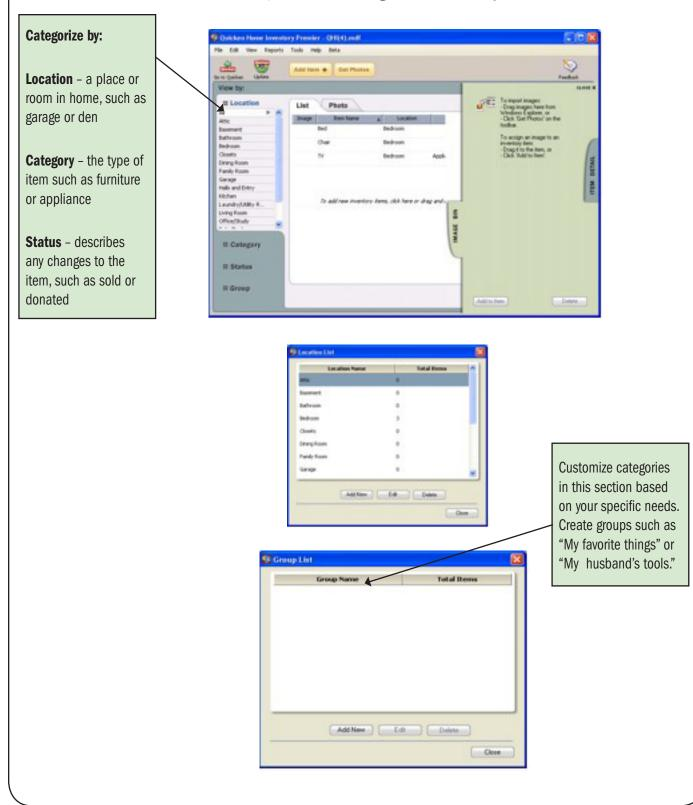
Add details and key documents to home inventory items to file a more complete insurance claim. Providing the purchase price can expedite the claims process and helps ensure fair reimbursement.

Add as much - or as little - detail as you choose. Include a picture of a room and a listing of all items. Or photograph each item separately and include a complete description of its features and value. In addition to scanning price tags, warranties and receipts, it's easy to attach electronic receipts from items that you have purchased online.



Organizing the Data is Easy with Pre-set Categories

Quicken Home Inventory Manager offers several ways to organize the data. You can use the pre-defined categories or create your own



Reports Are Just a Click Away

Without supporting documentation, insurance claims can take years. Users can sort reports, preview, and print reports in seconds

	Inventory Value Summary Report					
		Sort by:	Category Location	Poky	Econd H Cal	lapoe All
20	and the	Name	Replace Cost	Resale Value	Purchase Gale	Purchase Price
0	wire .		\$200.00	811,482.88		\$10,704.3
	M	Bed	\$100.00	\$532.54	2(14)2006	\$1,000.0
	7	Char	\$100.00	81,150.24	1/1/1750	81,724.3
			\$0.00	\$1.00	5/25/2006	\$1.0
		valuable desk.	\$0.00	\$10,000.00	\$(11,2006	\$10,000.0
	9	test tem	\$0.00	80.00	4(11)2006	81.0
10	applances		\$100.00	8,50.00		8400.0
_	54	14	\$500.00	\$250.00	1(1)1753	\$400.0
-	redcal		80.00	\$55.00		8100.0
	2	bere whatever	P2.00	151.00	5/31/2006	8100.0
		Grand Total	1700.00	811,982,00		113,224,2

The "Inventory Value Summary" shows you ata-glance the contents and worth of your entire dwelling.


ventory Detail Report" ou a view of each item, ng all the information	Settly: Carpy: Looks * Name: Replace Carl Re	Paley Econd Al Colleges Al Sed \$200.00 \$512.54 \$1,980.80 \$1,980.80 \$1,980.80
tered.	Paley: Natro: Name: Replace Cast:	Roneswer/Kerter
	Resale Value:	\$1.00
	Parchase Date:	5(25)(2006
	Purchase Prices	g1.00
	Purchased At:	
	Make/Madel	
	Serial Number:	
	tocations	
	Policy:	

The " gives inclu you e

Integration with Quicken Personal Finance Software

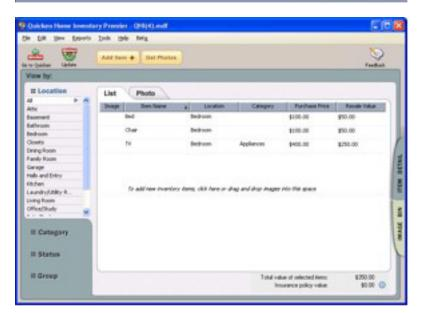
Quicken Premier, Home & Business, and Deluxe customers have been taking advantage of the text-only, home inventory feature in the software. All that stored data can now easily be imported into Quicken Home Inventory Manager where you can create and manage complete records. Additionally, you can import the value of all your belongings into Quicken Personal Finance Software to get a more accurate picture of your total net worth.

After launching the application for the first time, just select to import data from the home inventory function in Quicken Personal Finance Software.



What would you like to do?
 Creste a new Home Inventory data file.
 Convert an old Home Inventory data file that is on this computer.

Shown to the right is data from a Quicken Personal Finance Software home inventory file imported into Quicken Home Inventory Manager.



"...all my data downloaded into the software without any problem at all. What it showed me was that I neglected to put in a LOT of information which would really be helpful. It is easy to understand and easy to use and I think it's important for people to have this type of program" — Bettyann Talley – Savannah, Georgia

Keep Your Data Safe

Quicken Home Inventory Manager lets you back up your data locally or online so that your valuable home inventory data is protected.

- Put all your information on a flash drive and take it with you or store it in a safe place away from your home.
- Easily back up Quicken Home Inventory Manager data locally to your computer or an external hard drive.
- For extra security and peace of mind, you can keep a backup file online. Online Backup is a premium service that users sign-up for. Additional fees apply.*

ackup	
аскир	
Back up data file : Hom	einventorytest.mdf
C On my Computer	
Select the path to the backup	o folder:
	Browse
such as USBs. Backing up to	
	re(Homeinventorytest_20060714.mdf). which file is the latest backup.
@ Online	Children Deline Backup /
	y data from Computer failure, theft, and fire with y offsite storage, automatic backups, and easy retrieval.
Learn More	Lan already an Online Backup customer
	OK Cancel

Price and Availability

- Available direct from Intuit on August 1, 2006 at www.quickenhomeinventory.com/2007
- MSRP \$29.99
- *Premium Online Backup Service
- Standard 100MB \$9.99 per year
- Premium 1GB \$29.99 per year
- Ultimate 10 GB 149.99 per year

Other important ways to leverage the benefits of Quicken Home Inventory Manager:

- Have peace of mind when you move: Keep track of your belongings when you change residences or merge households. Make sure nothing gets left behind or disappears in transit—and have a record of each item you own in case you need to file an insurance claim for loss or damage.
- **Be thorough in your estate planning:** Make sure your estate is distributed exactly as you wish by recording each item and noting its beneficiary. This provides excellent back up to your will.